

Mobile Energy Harvesting Systems

Andrew J Bell

Institute for Materials Research University of Leeds





The Consortium

- Yannis Goulermas University of Liverpool
- Neil Sims University of Sheffield
- Andrew Bell University of Leeds
- Meiling Zhu Cranfield University
- Xunli Zhang Southampton University
- Stephen Burrow Bristol University
- Stephen Fitz Essex University

"Battery-Free Soldier" Initiative





The Problem

British foot soldiers typically carry packs of between 45 and 75 kg when on patrol.

Up to 20 kg of this can be batteries.

Batteries also represent a significant problem in supply logistics.


Can energy harvesting techniques help mitigate these problems ?




Aim

- Design, develop and demonstrate modular
 <u>kinetic energy</u> harvesting systems for the foot soldier
 - Piezo (lower risk) and microfluidic (higher risk) harvesting principles
 - Focus on user comfort and fatigue rather than maximum power output
 - Demonstrator based on stand-alone, self powered equipment (e.g. personal radio)

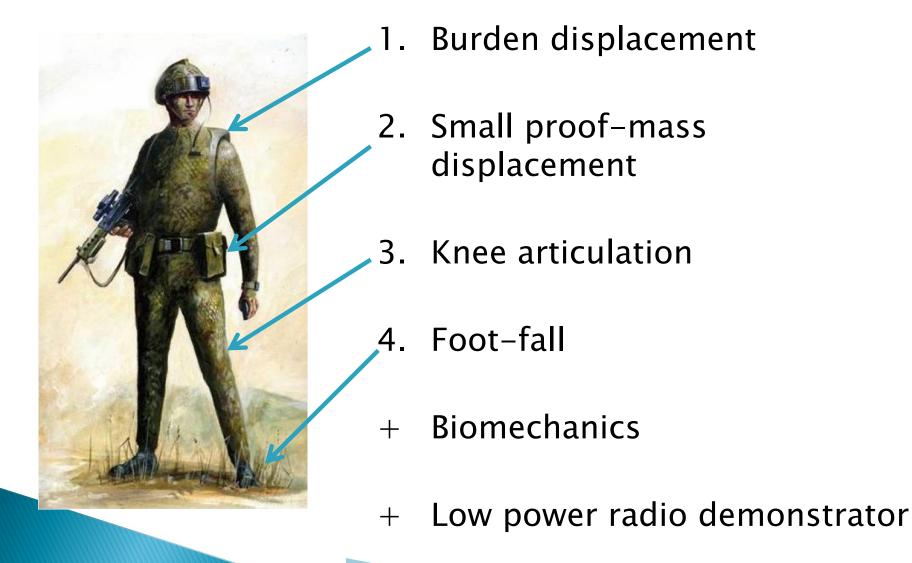








Four Power Sources



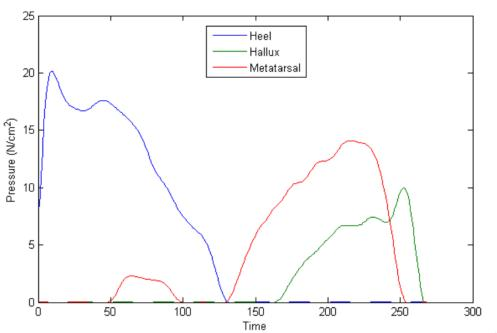
University of Liverpool

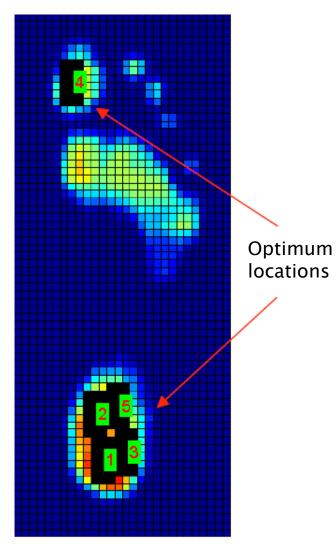
Biomechanics Foot-fall Analysis



Facilitates transducer selection and positioning.

Highlights areas of potential discomfort.





Biomechanics Motion Analysis

Facilitating design of harvesters employing joint articulation and selfcontained proof-mass.



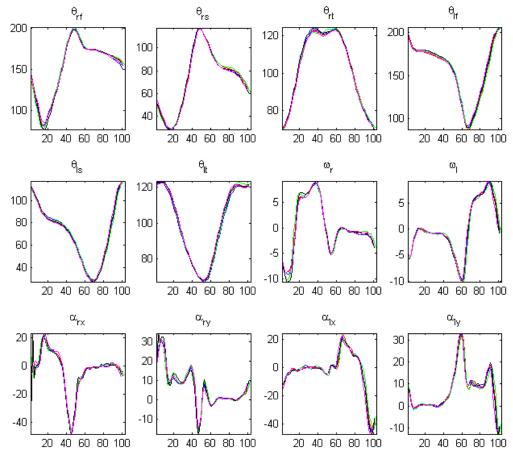
Joint Data:

- Ankle, Knee, Hip.
- Joint Angles.
- Angular Velocities and Accelerations.

Segment Data:

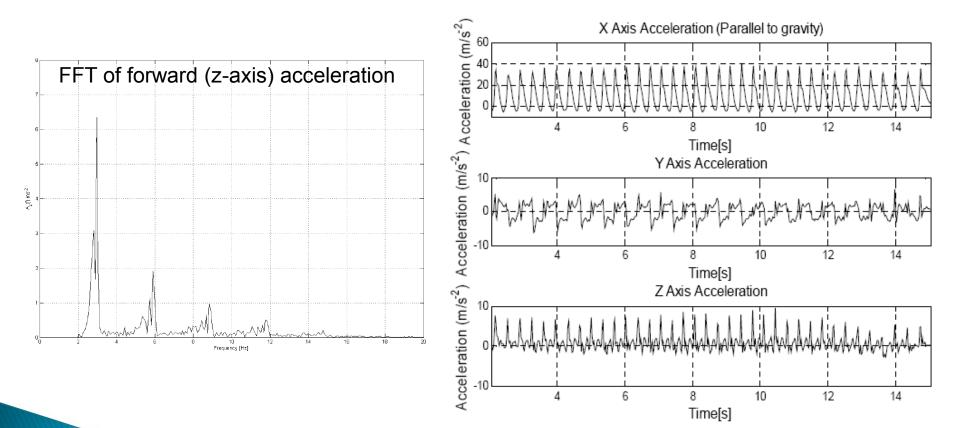
- Thigh, Shank, Foot.
- Proximal and Distal Positions.
- Proximal and Distal Velocities and Accelerations.

University of Liverpool



Biomechanics Acceleration Analysis

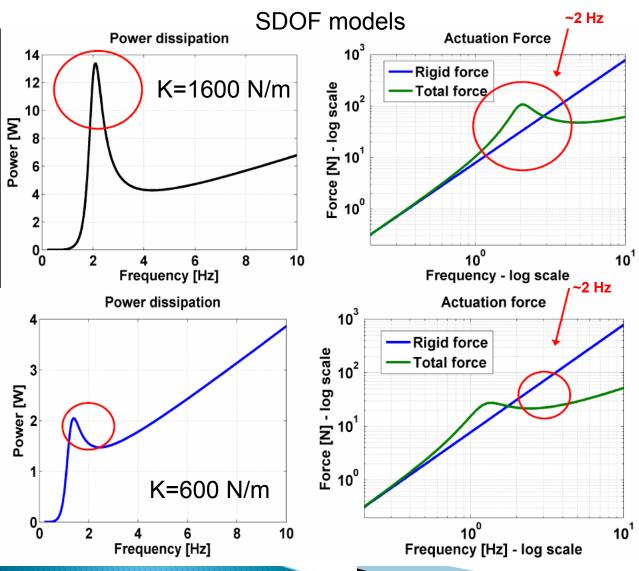
Motion of rigid backpack frame whilst jogging

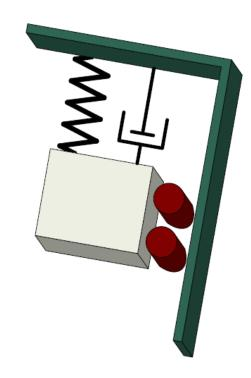


9

University of Sheffield

Back Pack Strategy

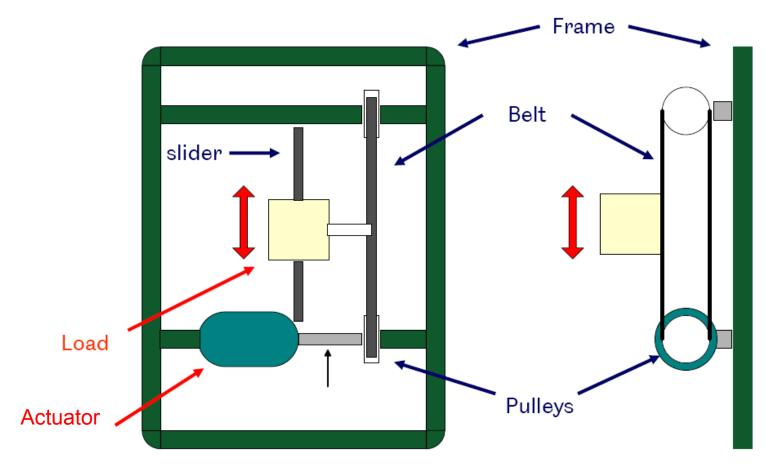




- Harvester appears as a viscous damper.
- For optimization studies, the harvester is replaced with and actuator to simulate spring & damper behaviour.
- Tune the powercomfort compromise

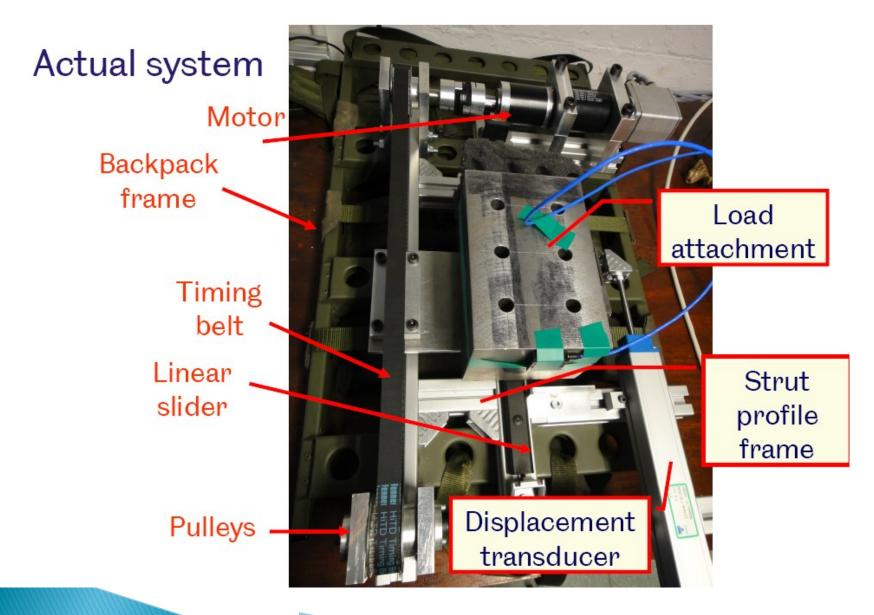
University of Sheffield

Back Pack Test System



Viscous damper harvester emulated by motor

University of Sheffield




Back Pack Test Protocol

- ▶ 6 -12 participants
- Walk on a treadmill carrying the backpack, while the mass moves vertically
- Measure treadmill reaction forces
- Questionnaire regarding the level of comfort
- Repeat the same with the mass not moving

University of Bristol

Back-Pack Adaptive Electronics

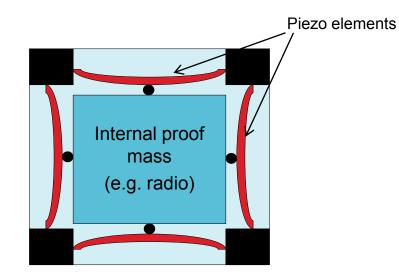
- Adaptive electronics being developed in a parallel rig for adaptive control of damper
- Simulink model of backpack energy harvester produced.
- Stiffness and damping controller implemented using analog circuit for preliminary tests.
- Controller migrated to d-SPACE.



 Frictional losses in mechanism investigated, allowing parasitic damping to be reduced.

University of Leeds

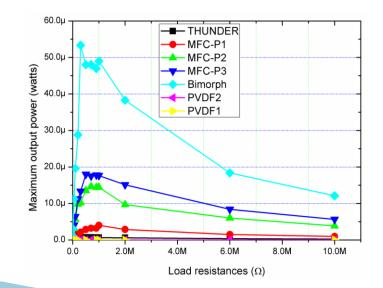
Small Proof Mass Transducer Characterization



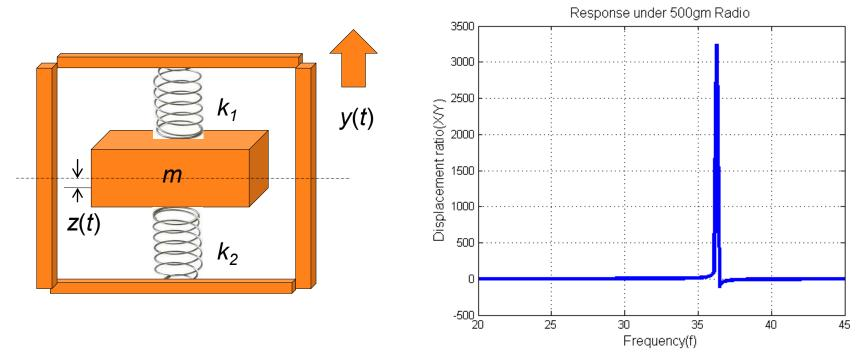
MFC-P1 type MFC-P3 type MFC-P2 type Bimorph PVDF2 PVDF1 THUNDER Initial testing in context of "leaf-spring" suspension of internal proof mass

3-point bend testing of potential devices





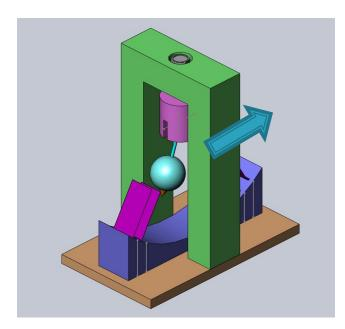
Small Proof Mass Coupling to Gait



Given the compliance of the piezo elements and gait frequency, movement of soldier will not be coupled to proof mass.

University of Leeds


Small Proof Mass Frequency Bridging



Now ~5 μ W per element

Multiple elements + multi-strike capability






time

University of Bristol

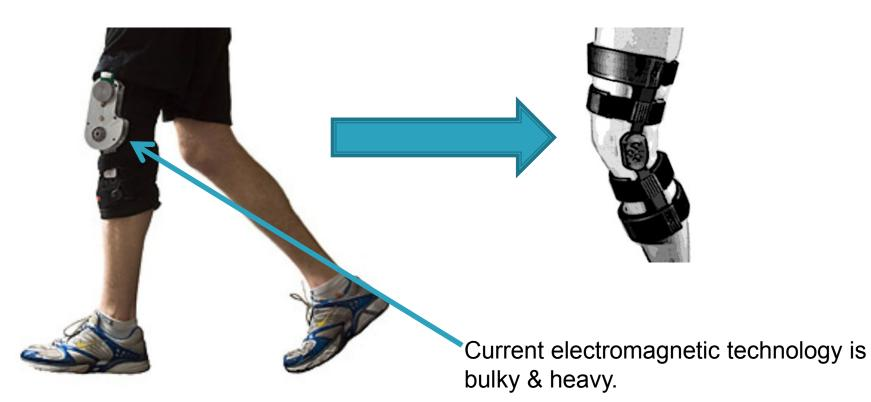
Small Proof Mass Electromagnetic Design

- Non-linear energy harvester tested with triangular waveform to simulate impulsive jogging motion.
- Frequency up-conversion from 4 Hz to 20 Hz observed, and load power of 10 mW recorded.
- Further analysis required for full understanding of phenomenon.



Cranfield University

Knee Articulation Objective



Target: low mass, high efficiency piezo-actuator system

Cranfield University

Knee Articulation Concept 25 kΩ 50 kΩ 75 kO 100 kΩ Voltage Amplitude (V) 200 kΩ 300 kΩ

500 kΩ

360

380

2

340

Advantages:

440

Model of

400

Frequency (Hz)

bimorph output

420

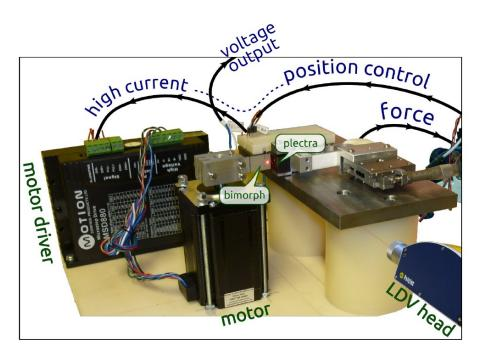
low stiffness use of piezo at resonance

Piezoelectric bimorphs are plucked by the passing plectra

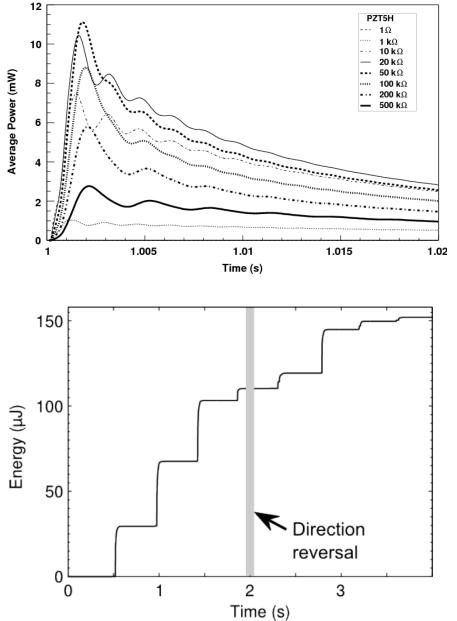
The hub holding the bimorphs rotates with respect to the outer ring, which carries the plectra

Cranfield University

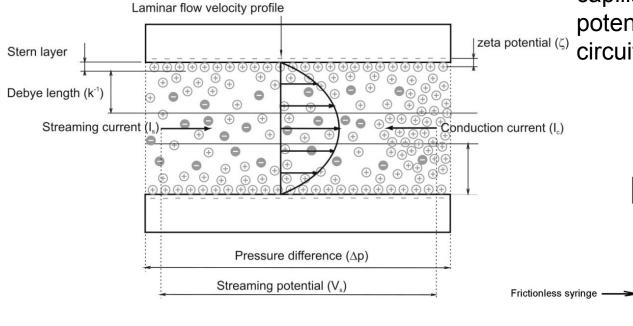
Knee Articulation Proof of Concept



34 µJ per "pluck"

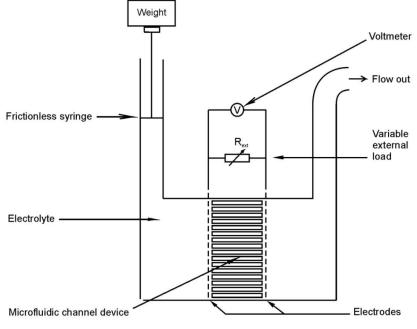


Footfall Microfluidic Concept

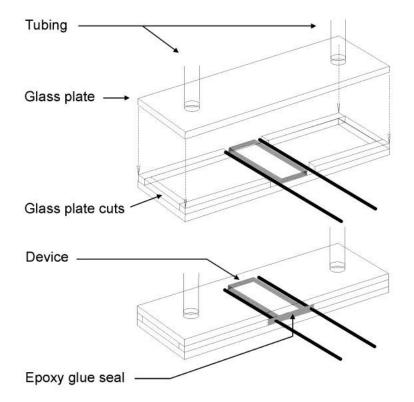


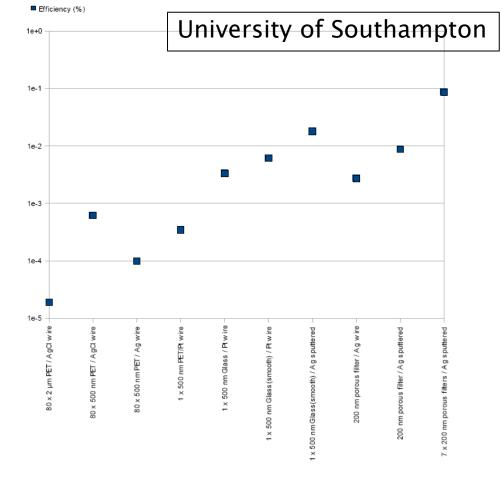
University of Southampton

Microfluidic device – work of pushing fluid through capillaries develops streaming potential and current in external circuit



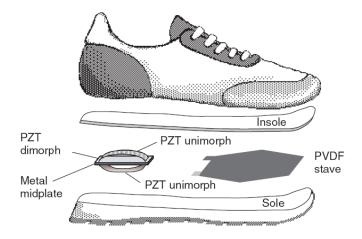
Footfall Device Test Data

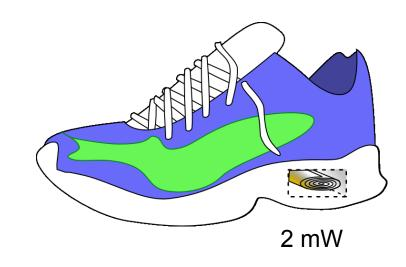




- Maximum efficiency is 0.085%, at 120 nW output and 14 kPa pressure difference.
- At the likely operating conditions of 1 bar, the same device (2p coin size) would produce up to 6 μ W.
- Increasing the efficiency to 1% would raise this output to 70 $\mu W.$

Footfall Piezo Transducer





10 mW

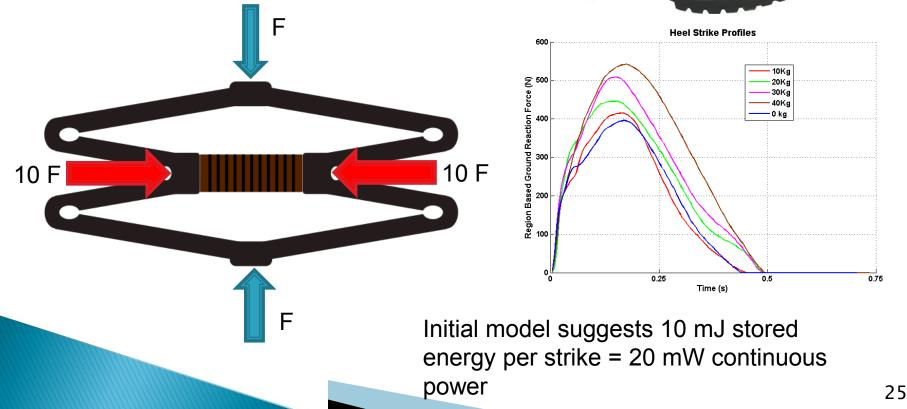


80 mW

Footfall Piezo Transducer

Use of large multilayer stack, with much higher stored energy than unimorphs or bimorphs; maximise force rather than displacement.





Conclusions

- A variety of harvesting concepts based on 4 different kinetic energy sources are being explored and optimised
- The greatest potential contribution is from the large load (back-pack) concept
 - Represents the largest potential discomfort
 - Hence the focus on compromise between power & discomfort
- Other sources offer significantly lower power, but with less encumbrance for soldiers not carrying a large load
 - Knee and footfall options focus on greater wearer comfort compared to current solutions, but with sufficient power for the radio demonstrator
 - An integrated radio power source (small proof-mass) offers the least user discomfort, but coupling to gait movement may limit efficiency